June 2021

The growth of natural gas prices marks the beginning of summer 2021

In June 2021, after concluding 1.457 transactions, GET Baltic Gas Exchange traded volume amounted to 457 GWh of natural gas. 456 GWh of the whole volume was traded on a daily market and 0.6 GWh – on monthly. The purchase volume in Lithuanian market area raised exceptionally - around 91% (June 2021 - 298 GWh; May 2021 - 156 GWh). In total 44 participants actively submitted orders, 43 of them successfully concluded transactions.

During June, the prices of individual transactions fluctuated between 22.74 EUR/MWh and 28.94 EUR/MWh. Baltic-Finnish Gas Spot Index (BGSI), which captures changes of gas prices on a daily market, value in June was 26.15 EUR/MWh. This is 20% more comparing to May 2021 (21.85 EUR/MWh). Participants concluded transactions in Lithuanian market area paid the weighted average price of 26.03 EUR/MWh (†23%), in Latvian-Estonian common market area – 25.98 EUR/MWh (†17%), in Finnish market area – 26.75 EUR/MWh (†19%). Baltic-Finnish Gas Monthly Index (BGMI), which captures monthly market gas prices changes, value in June 2021 was 25.80 EUR/MWh.

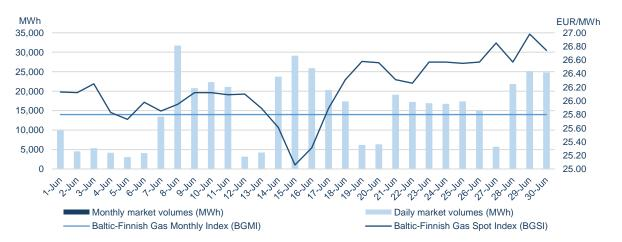


Statistics of trading on the natural gas exchange

			Daily r	narket			
	Buy volume traded (MWh)	Sell volume traded (MWh)	Number of buy trades	Number of sell trades	Lowest price (EUR/MWh)	Highest price (EUR/MWh)	Weighted average price (EUR/MWh)
GET Baltic	456,058	456,058	1,456	1,456	22.74	28.94	26.15
Lithuania	297,247	329,110	696	800	23.68	27.00	26.03
Latvia-Estonia	97,470	81,757	302	238	22.74	28.94	25.98
Finland	61,341	45,191	458	418	23.57	28.94	26.75

		Monthly	market		
	Traded volume (MWh)	Number of trades	Lowest price (EUR/MWh)	Highest price (EUR/MWh)	Weighted average price (EUR/MWh)
GET Baltic	600	1	25.80	25.80	25.80
Lithuania	600	1	25.80	25.80	25.80
Latvia-Estonia	-	-	-	-	-
Finland	-	-	-	-	-

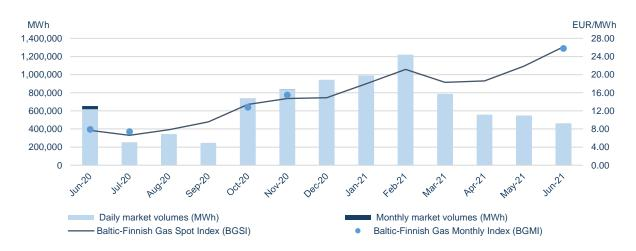
Traded volumes and natural gas prices 1



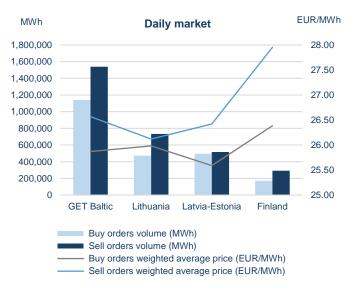
1

GET Baltic

Monthly volumes and natural gas prices1



Volumes of submitted orders² and natural gas prices¹



	Jun - 2021		
Total vol	umes of submitted or	ders (MWh)	
	Daily market		
	Buy	Sell	
GET Baltic	1,140,494	1,539,742	
Lithuania	472,856	732,808	
Latvia-Estonia	496,133	516,098	
Finland	171,505	290,836	
	Monthly market		
	Buy	Sell	
GET Baltic	3,600	6,000	
Lithuania	3,600	6,000	
Latvia-Estonia	0	0	
Finland	0	0	

Exchange participants



¹ VAT excluded;

leva Rudinskaitė | Head of Trading and Customer Services | Tel. +370 682 07355 | ieva.rudinskaite@getbaltic.com | www.getbaltic.com

² the volumes of submitted orders have been calculated excluding the volumes displayed from other market areas.