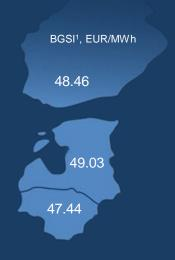
September 2021

The beginning of the autumn records the increased activity of gas exchange participants

During September 2021, 1,625 transactions were concluded on the gas exchange, which is 27% more compared month on month (August 2021 - 1,278). Respectively, 95% more of natural gas was traded - the trading turnover of the exchange in September amounted to 690.3 GWh (August 2021 - 354.8 GWh). With the growing gas demand on the exchange, participants were more active in placing orders on both: buy and sell sides. The volume of submitted orders to buy gas amounted to 1.5 TWh – 65% more compared to August, and to sell - 2 TWh, 24% more than previous month. A total of 39% of all placed orders were fulfilled during September (August 2021 – 28%). Orders were actively submitted by 45 exchange participants, all of them successfully concluded transactions.

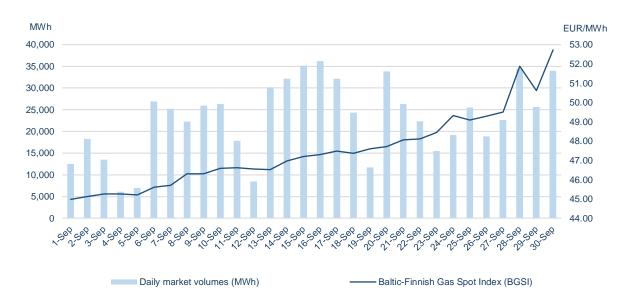
Observing the growth of natural gas prices throughout the whole Europe, Baltic-Finnish Gas Spot Index BGSI, which reflects the prices of concluded transactions in the daily market, continues to rise. Compared to August, the price increased by 28%: from 37.22 EUR/MWh to 47.80 EUR/MWh. Compared to the same period last year, the value of the index increased as much as 4 times (September 2020 – 11.46 EUR/MWh). Participants concluded transactions in Lithuanian market area paid the weighted average price of 47.44 EUR/MWh († 29%), in Latvian-Estonian common market area 49.03 EUR/MWh († 30%), and in Finland - 48.46 EUR / MWh († 29%).



Statistics of trading on the natural gas exchange

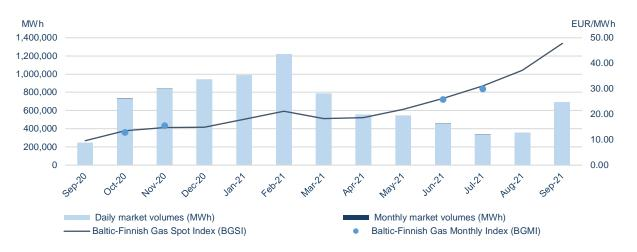
Daily market							
	Buy volume traded (MWh)	Sell volume traded (MWh)	Number of buy trades	Number of sell trades	Lowest price (EUR/MWh)	Highest price (EUR/MWh)	Weighted average price (EUR/MWh)
GET Baltic	690,348	690,348	1,625	1,625	43.44	70.00	47.80
Lithuania	494,394	541,275	877	1,033	43.60	70.00	47.44
Latvia-Estonia	56,118	27,308	222	112	44.96	69.99	49.03
Finland	139,836	121,765	526	480	43.44	57.00	48.46

Traded volumes and natural gas prices 1

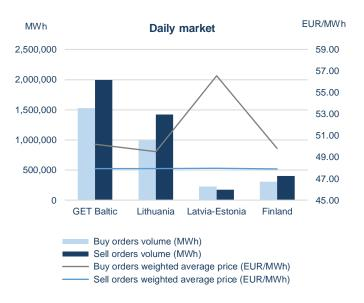


GET Baltic

Monthly volumes and natural gas prices1



Volumes of submitted orders² and natural gas prices¹



Sep - 2021							
Total volumes of submitted orders (MWh)							
	Daily market						
	Buy	Sell					
GET Baltic	1,530.951	1,998.191					
Lithuania	993.516	1,422.307					
Latvia-Estonia	228.681	173.766					
Finland	308.754	402.118					
	Monthly	Monthly market					
	Buy	Sell					
GET Baltic	3.000	18.000					
Lithuania	3.000	6.000					
Latvia-Estonia	0	0					
Finland	0	12.000					

Exchange participants



¹ VAT excluded;

Laurynas Pilkauskas | Trading and Business Analyst | Tel. +370 690 24229 | <u>laurynas.pilkauskas@getbaltic.com</u> | <u>www.getbaltic.com</u> | <u>www.getbaltic.com</u>

² the volumes of submitted orders have been calculated excluding the volumes displayed from other market areas.